ELECTRICALS AND ELECTRONICS (INDIA) LIMITED

Business Communication Center 21, Parsee Church Street Kolkata-700001

DIRECTORS' REPORT

To

The Members

ELECTRICALS AND ELECTRONICS (INDIA) LIMITED

The Directors have pleasure in submitting 17th Annual Report on the business and operations of the Company along with the Audited Statement of Accounts for the year ended 31st March, 2013

FINANCIAL RESULTS

Financial Results of the Company for the year under review along with the figures for previous year are as follows:

31st March, 2013	31st March, 2012
· · · /	
6,748,604	7,461,063
7,184,172	7,258,563
(83,873)	380,913
(351,695)	(178,414)
90,055	39,767
(441,750)	(218,180)
9,615,656	9,866,382
=	(32,546)
(508,196)	
8,665,709	9,615,656
	6,748,604 7,184,172 (83,873) (351,695) 90,055 (441,750) 9,615,656

DIVIDEND

Directors regret their inability to recommend any dividend for the Financial Year 2012-13 due to losses during the year

DIRECTORS' RESPONSIBILITY STATEMENT

Pursuant to Section 217 (2AA) of the Companies Act, 1956, the Directors report:

- i) that in the preparation of the Annual accounts, the applicable Accounting standards have been followed with no material departures.
- ii) that the directors have selected such Accounting policies and applied them consistently and made judgments and estimates that are reasonable and prudent so as to give a true and fair view of the state of affairs of the Company at the end of the financial year ended 31st March, 2013 and of the loss of the Company for that period.
- iii) that the directors have taken proper and sufficient care for the maintenance of adequate accounting records in accordance with the provisions of the Companies Act, 1956 for safeguarding the assets of the Company and for preventing and detecting fraud and other irregularities.
- iv) that the directors had prepared the annual accounts on a going concern basis.

CERTIFIED TO BE TRUE



None of the Directors of the Company is disqualified from being appointed as director of the Company under Section 274(1)(g) of the Companies Act, 1956. The Directors of the Company are liable to retire by rotation.Mr. Amit Goel would retire by rotation at the ensuing Annual General Meeting and he has not expressed his willingness for re-appointment.

AUDITORS AND THEIR REPORT

Comments of the Auditors in their report and the notes forming part of the Accounts are self explanatory and need no comments.

M/s Goswami Biswas & Asociates, Chartered Accountants, Kolkata, Statutory auditors of the Company will retire at the conclusion of the ensuing Annual General Meeting and being eligible, offer themselves for reappointment. The Company has received letter from them to the effect that their reappointment, if made, would be within the prescribed limits under Section 224(1B) of the Companies Act, 1956 and that they are not disqualified for such reappointment within the meaning of Section 226 to the said Act.

CORPORATE GOVERNANCE

Committed to good corporate governance practices, Company fully subscribes to the standards set out by the Securities and Exchange Board of India's Corporate Governance practices. Your Company has implemented all of its major stipulations. Your Company's Statutory Auditors Certificate in line with Clause 49 of the Stock Exchange Listing Agreement validates our claim. This certificate is annexed to and forms part of the Directors Report.

CONSERVATION OF ENERGY, TECHNOLOGY ABSORPTION AND FOREIGN EXCHANGE EARNINGS AND OUTGO

The information pertaining to Conservation of Energy, Research and Development, Technology Absorption, Foreign exchange carnings and outgo as required under Section 217(e) of the Companies Act, 1956, read with the Companies (Disclosure of particulars in the report of the Board of Directors) Rules, 1988 is as follows:

- a) Conservation of Energy: The use of Electricity is very negligible.
- b) Technology Absorption: The Company does not need any technology for its existing business
- c) Foreign Exchange Earnings and Outgo: There were no foreign exchange earnings and outgo during the year 2012-13

PARTICULARS OF EMPLOYEES

There was no employee in respect of remuneration coming under purview of Section 217(2A) of the Companies Act, 1956 read with Companies (Particulars of Employees) Rules, 1975.

ACKNOWLEDGEMENT

The Board of Directors would like to register its appreciation and gratitude to all the valued clients, associates, Staff, Shareholders, Banker etc. for their valuable services and support.

For and on Behalf of Board

Director

Place: Kolkata Date: 30/05/2013

Goswami Biswas & Associates

Chartered Accountants

226, Purba Sinthee Bye Lane Kolkata – 700 030 Ph. No. 94331 70411

Auditors' Certificate on Corporate Governance

To the Members,

ELECTRICAL & ELECTRONICS (INDIA) LIMITED

We have examined the compliance of conditions of Corporate Governance by Electrical & Electronics (India) Limited for the year ended on 31st March, 2013 as stipulated in Clause 49 of the Listing Agreement of the said Company with the Calcutta Stock Exchange.

The compliance of conditions of Corporate Governance is the responsibility of the Management. Our examination was limited to a review of the procedures and implementations thereof adopted by the Company for ensuring compliance with the conditions of the Corporate Governance as stipulated in the said Clause. It is neither an audit nor an expression of opinion on the financial statements of the Company.

In our opinion and to the best of our information and according to the explanations given to us, and based on the representations made by the Directors and the Management, we certify that the Company has complied with the conditions of Corporate Governance as stipulated in Clause 49 of the above mentioned Listing Agreement.

We further state that such compliance is neither an assurance as to the future viability of the Company nor of the efficiency or effectiveness with which the management has conducted the affairs of the Company.

For Goswami Biswas & Associates

Chartered Accountants

Firm Registration No- 327190E

CA. Ansuman Biswas

Partner

Membership No.: 063428

Place: Kolkata Date: 30/05/2013



ELECTRICALS & ELECTRONICS (INDIA) LIMITED.

C/o Business Communication Centre 21 Parsee Church Street, Kolkata- 700 001

REPORT OF THE DIRECTORS ON CORPORATE GOVERNANCE

The detailed report on corporate governance as per the format prescribed by SEBI and incorporated in Clause 49 of the listing Agreement is set out below:

COMPANY 'S PHILOSOPHY ON CODE OF GOVERNANCE:

The Company believes that sound corporate practices based on transparency, accountability and high level of integrity in the functioning of the Company is essential for the long-term enhancement of the shareholders value and interest. The Company believes that action must enhance the shareholders wealth.

BOARD OF DIRECTORS

The strength of the Board of Director was three (3) as on 31st March 2013.

The composition of Board as on 31.3.2013 was as under:

		Attendance I	Particulars	Number of other Directorsh member/chairr			
Name	Category	Board Meeting	Last AGM	Other Directorship	Committee Membership	Committee Chairmanship	
Ratan Kumar Keshri	Non Executive	1	Yes				
Dhananjay Shah	Non Executive	3	Yes				
Ravinder Kumar	Non Executive	3	No				
Amit Goyal	Non Executive	2	No	****			
Gourav Rai Agarwal	Non Executive	3	Yes				

During the year Seven Board meetings were held on 05.04.2012, 13.06.2012, 02.09.2012, 31.10.2012, 30.01.2013, 26.03.2013, 30.03.2013.

AUDIT COMMITTEE

The Audit Committee constituted by the Board of Directors consists of two independent directors namely Mr. Dhananjay Shah and Mr. Ajoy K. Mohta. During the year Mr. Ajoy K. Mohta resigned from



ELECTRICALS & ELECTRONICS (INDIA) LIMITED. C/o Business Communication Centre 21 Parsee Church Street, Kolkata- 700 001

membership of the committee w.e.f. 30/03/2013 and Mr. Ratan Kumar Keshri was appointed member of the committee in his place. The Audit Committee also meets the requirement of Section 292A of the Companies Act, 1956 as introduced by the Amendment Act 2000.

The Committee is required to review and ensure that financial statements are, sufficient and credible with references to the following points before submission to the Board.

- Changes in Accounting Policies and practices.
- Qualification of draft Audit Report.
- Significant adjustment arising out of Audit.
- Compliance of Accounting Standard.
- On going Concern assumptions.
- Material transaction with promoters or management, their subordinate or relatives.
- Discuss with Statutory Auditors after /before the Audit for the Areas of Concern.
- The adequacy of internal Audit.
- · Recommendations for the Auditors Control.
- Review of Audit Fees & other Professional Fees payable to the Auditors.
- Recommendations of Auditors Appointment /removal.
- Review the Company Financial and Risk Management Policy.
- To look into reason for substantial defaults in the payment to the depositors, debenture holders, shareholders and creditors.

In order to effectively discharge their responsibility, the committee Members has been empowered:

- To investigate any activity referred.
- To seek information from any employee.
- To obtain outside legal/professional advice.
- To secure attendance of Outsiders.
- To invite Auditors as when required.

The Composition of the Audit Committee and attendance at its meeting is given hereunder:

Name	Position	Category	Attendance (2012-13)
Mr. Ratan Kumar Keshri	Member	Independent & Non Executive	1
Mr. Dhananjay Shah	Member	Independent & Non Executive	4
Mr. Amit Goyal	Member	Independent & Non Executive	2

REMUNERATION COMMITTEE

The Company has not formed any such Committee.

SHAREHOLDERS/ INVESTOR GRIEVANCES COMMITTEE

The Shareholders/Investor Grievance Committee of the Board was Constituted to look into the redressal of investors complaints like non receipts of Annual Report, Notices etc. and matter related to share transfer,

Kolkata 3

ELECTRICALS & ELECTRONICS (INDIA) LIMITED. C/o Business Communication Centre 21 Parsee Church Street, Kolkata- 700 001

issue of duplicate share certificates, dematerialisation of shares etc. The Committee consisted of two Directors. No complaint had been received during the Financial Year.

CODE OF CONDUCT

The Company has adopted a Code of Conduct applicable to its Directors and senior management personnel. All of them have affirmed compliance of the Code during the year under review. The Code has been circulated to all the members of the Board and senior management personnel and compliance thereof is affirmed by them annually.

GENERAL BODY MEETING

The last three Annual General Meetings were held as under:

Financial Year	Date	Venue	Time
2009 - 2010	30.09.2010	Registered Office	11.00 A.M
2010 - 2011	30.09.2011	Registered Office	11.00 A.M
2011-2012	29.09.2012	Registered Office	11.00 A.M

Special Resolution w.r.t. to cessation of Mr. Amit Goyal, who was appointed as the Additional Director was passed during the year under Report.

None of the Resolution proposed at the Annual General Meeting held was required to be passed by postal ballot.

DISCLOSURES

- (a) None of transaction with any of the related party was in conflict with the interest of the Company.
- (b) During the last three years, there were no strictures or penalties imposed against the company either by SEBI or the stock exchanges or any statutory authority for non-compliance of any matter related to the capital markets.

MEANS OF COMMUNICATION

The quarterly, half yearly and annual results are published normally in Financial Express and Kalantar. The results are not sent individually to the shareholders.

There were no presentations made to the institutional investors or analysts during the year.

The Management Discussion and Analysis Report forms part of the Annual Report.

GENERAL SHAREHOLDERS INFORMATION

Annual General Meeting

Date

Monday, 30th Day of September, 2013

Time

11 A M



ELECTRICALS & ELECTRONICS (INDIA) LIMITED.

C/o Business Communication Centre 21 Parsee Church Street, Kolkata- 700 001

21, Parsee Church Street, 1st Floor, Kolkata - 700 001

Financial Calendar: 1st April, 2011 - 31st March 2013.

Date of Book Closure: 21st September 2013 to 27th September 2013 (both days inclusive)

Market Price Data

During the year there were no transactions in the shares of the company at Calcutta Stock Exchange as well as Kanpur Stock Exchange.

Share Transfer System:

Company's shares are compulsorily traded in demat mode. Transfer of Shares are processed by Share Transfer Agents and approved by Share Transfer Committee, which meets at frequent intervals.

Shareholding Pattern (As on 31st March 2013)

Category	No. of Shares	%
Promoters	1721173	19.5697
Financial Institutions	NIL	NIL
Nationalised Banks	NIL	NIL
Non Resident Indians	NIL	NIL
Mutual funds and FIIs	NIL	NIL
Domestic Companies	5417240	61.5940
Indian Public	1656670	18.8363
Others	NIL	NIL
Trust	NIL	NIL
Clearing Members	,	
	8795083	100

Distribution of Shareholdings:

SRL	No. of	Shares	No. of Shareholders	% to Total	Total Shares	% to Total
1.	UPTO	500	65	24.7148	7638	0.0869
2.	501	1000	1	0.3802	800	0.0091
3.	1001	5000	34	12.9278	119080	1.3539
4.	5001	10000	31	11.7871	229525	2.6098
5	10001	50000	88	33.4601	1998985	22.7284s
6	50001	100000	24	9.1255	1714650	19.4955
7	100001	AND ABOVE	20	7.6046	4724405	537 594
		TOTAL	263	100.0000	8795083	100.0000

ELECTRICALS & ELECTRONICS (INDIA) LIMITED.

C/o Business Communication Centre 21 Parsee Church Street, Kolkata- 700 001

Dematerialisation of shares:

As on 31st March 2013, 31,93,850 equity shares were held in dematerialized form and 56,01,233 equity shares of the company were held in physical form.

Outstanding GDR/ADR/Warrants or any convertible instruments, conversion date and impact on equity:

The Company has not issued any GDR/ADR/Warrants.

Plant Location: Not Applicable

Listing:

The Company's shares are listed at Calcutta Stock Exchange & Kanpur Stock Exchange.

Dematerialisation of Shares and liquidity

The shares of the company have been dematerialized in the ISIN number allotted INE376F01015 (with both the depositories namely NSDL & CDSL). The investors have an option to dematerialize the equity shares with either of the depositiories.

Correspondence Address:

21, Parsee Church Street, 1st floor Kolkata - 700 001

Registrar and Transfer Agent

Niche Technologies Pvt. Ltd. D-511, Bagree Market,5th Floor, 71 B.R.B.Basu Road, Kolkata-700001

Place: Kolkata Date: 30th May, 2013



Goswami Biswas & Associates

Chartered Accountants

226, Purba Sinthee Bye Lane Kolkata - 700 030 Ph. No. 94331 70411

INDEPENDENT AUDITOR'S REPORT

To the Members of ELECTRICALS AND ELECTRONICS (INDIA) LIMITED

Report on the Financial Statements

We have audited the accompanying financial statements of ELECTRICALS AND ELECTRONICS (INDIA) LIMITED ("the Company"), which comprise the Balance Sheet as at March 31, 2013, and the Statement of Profit and Loss for the year then ended, and a summary of significant accounting policies and other explanatory information.

Management's Responsibility for the Financial Statements

Management is responsible for the preparation of these financial statements that give a true and fair view of the financial position and financial performance of the Company in accordance with the Accounting Standards referred to in sub-section (3C) of section 211 of the Companies Act, 1956 "the Act"). This responsibility includes the design, implementation and maintenance of internal control relevant to the preparation and presentation of the financial statements that give a true and fair view and are free from material misstatement, whether due to fraud or error.

Auditor's Responsibility


Our responsibility is to express an opinion on these financial statements based on our audit. We conducted our audit in accordance with the Standards on Auditing issued by the Institute of Chartered Accountants of India. Those Standards require that we comply with ethical requirements and plan and perform the audit to obtain reasonable assurance about whether the financial statements are free from material misstatement. An audit involves performing procedures to obtain audit evidence about the amounts and disclosures in the financial statements. The procedures selected depend on the auditor's judgment, including the assessment of the risks of material misstatement of the financial statements, whether due to fraud or error. In making those risk assessments, the auditor considers internal control relevant to the Company's preparation and fair presentation of the financial statements in order to design audit procedures that are appropriate in the circumstances. An audit also includes evaluating the appropriateness of accounting policies used and the reasonableness of the accounting estimates made by management, as well as evaluating the overall presentation of the financial statements. We believe that the audit evidence we have obtained is sufficient and appropriate to provide a basis for our audit opinion.

Opinion

In our opinion and to the best of our information and according to the explanations given to us, the financial statements give the information required by the Act in the manner so required and give a true and fair view in conformity with the accounting principles generally accepted in India:

- (a) in the case of the Balance Sheet, of the state of affairs of the Company as at March 31, 2013; and
- (b) in the case of the Statement of Profit and Loss, of the loss for the year ended on that date;
- (c) in the case of the Cash Flow Statement, of the cash flows for the year ended on that date.





Report on Other Legal and Regulatory Requirements

- 1. As required by the Companies (Auditor's Report) Order, 2003 ("the Order") issued by the Central Government of India in terms of sub-section (4A) of section 227 of the Act, we give in the Annexure a statement on the matters specified in paragraphs 4 and 5 of the Order.
- 2. As required by section 227(3) of the Act, we report that:
- a. we have obtained all the information and explanations which to the best of our knowledge and belief were necessary for the purpose of our audit;
- b. in our opinion proper books of account as required by law have been kept by the Company so far as appears from our examination of those books and proper returns adequate for the purposes of our audit have been received.
- c. the Balance Sheet and Statement of Profit and Loss dealt with by this Report are in agreement with the books of account.
- d. in our opinion, the Balance Sheet and Statement of Profit and Loss comply with the Accounting Standards referred to in subsection (3C) of section 211 of the Companies Act, 1956;
- e. on the basis of written representations received from the directors as on March 31, 2013, and taken on record by the Board of Directors, none of the directors is disqualified as on March 31, 2013, from being appointed as a director in terms of clause (g) of sub-section (1) of section 274 of the Companies Act, 1956.

For Goswami Biswas & Associates

Chartered Accountants Firm's Reg. No.: 327190E

CA. Ansuman Biswas Partner

Membership No. 063428

Place: Kolkata

Date: 30th May, 2013



Goswami Biswas & Associates


Chartered Accountants

226, Purba Sinthee Bye Lane Kolkata – 700 030 Ph. No. 94331 70411

ANNEXURE TO THE AUDITORS' REPORT

Referred to in paragraph 1 under the heading of "Report on Other Legal and Regulatory Requirements" of our report of even date to the members of **ELECTRICALS AND ELECTRONICS(INDIA) LIMITED** on the financial statements for the year ended March 31, 2013.

- a) The company has maintained proper records showing full particulars including quantitative details and situation of fixed assets.
 - b) The fixed assets have been physically verified by the management during the year, which, in our opinion, is reasonable having regard to the size of the company and the nature of its assets. As informed, no material discrepancies were noticed on such verification.
 - c) Since there is no disposal of substantial part of fixed assets during the year, paragraph 4(i)(c) of the Companies (Auditor's Report) Order, 2003 is not applicable.
- 2. a) The management has conducted the physical verification of inventory at reasonable intervals during the year. As informed, no material discrepancies were noticed on such physical verification.
 - b) In our opinion, the procedures of physical verification of inventory followed by the management are reasonable and adequate in relation to the size of the Company and nature of its business.
 - c) The Company has maintained proper record of its inventories and no discrepancies were noticed on physical verification.
- 3. According to the information and explanation given to us & in our opinion the company has not granted or taken any loans, secured or unsecured to or from companies, firms or other parties covered in the register maintained under section 301 of the Companies' Act, 1956. Accordingly clauses 4(iii)(a) to 4(iii)(a) of the Companies (Auditor's Report) Order, 2003 are not applicable.
- 4. In our opinion and according to the information and explanation given to us, there is an adequate internal control system commensurate with the size of company and the nature of its business. During the course of our audit, we have not observed any continuing failure to correct major weaknesses in internal control system.
- 5. a) In our opinion and according to the information and explanations given to us, the particulars of contracts or arrangements that need to be entered into the register in pursuance Section 301 of Act, have been so entered in the register maintained as per requirement of that Section.
 - b) In our opinion and according to the information and explanations given to us, each of these transactions have been made in pursuance of such contracts or arrangements at prices which are reasonable having regard to the prevailing market prices at the relevant time.
- 6. The company has not accepted any deposits from the public within the meaning of Section 58A and 58AA or any other relevant provisions of the Act and the rules framed there under.
- 7. In our opinion, the company did not have any internal audit system during the year under review, but their internal control procedure involves reasonable internal check of its financial records.
- The provisions of the Companies Act for maintenance of cost records under Section 209(1) (d) are not applicable to the company.
- 9. a) According to the information and explanations given to us and the books and records examined by us, the company is regular in depositing with the appropriate authorities the undisputed statutory dues relating to Income Tax, Service Tax, Cess and other material statutory dues as applicable to it.



Goswami Biswas & Associates

Chartered Accountants

226, Purba Sinthee Bye Lane Kolkata - 700 030 Ph. No. 94331 70411

- b) According to the information and explanations given to us and the books and records examined by us, there are no undisputed amount payable, in respect of Income Tax, Service Tax, Cess outstanding as at 31st March, 2013 for a period exceeding 6 months from the date they become payable.
- c) According to the information and explanations given to us, there are no dues of income tax, sales tax, wealth tax, service tax, custom duty and excise duty which have not been deposited on account of any dispute.
- 10. The Company has no accumulated losses as at 31st-March, 2013 and it has incurred any cash losses in the financial year ended on that date. However, it has not cash lossesin the immediately preceding financial year.
- 11. The Company has not defaulted in repayment of dues to financial institution, bank or to debenture holders.
- 12. The company has not granted any loans and advances on the basis of security by way of pledge of shares, debentures and other securities.
- 13. The provisions of special nature applicable to chit fund / nidhi / mutual benefit fund / societies are not applicable to the Company.
- 14. In our opinion, the Company is a dealer or trader in shares, securities, debentures and other investments. The Company has maintained proper records of transaction and contracts in respect of trading in securities, debenture and other investment and timely entries have been made therein. The Company holds the stock of securities, debenture in its own name.
- 15. In our opinion, and according to the information and explanations given to us, the company has not given any guarantee for loans taken by others from banks or financial institutions during the year.
- 16. The company did not have any term loans outstanding at any time during the year. Hence, the clauses of paragraph 4(xvi) of the Companies (Auditor's Report) Order, 2003 are not applicable.
- 17. On the basis of an overall examination of the balance sheet of the company, in our opinion and according to the information and explanations given to us, there are no funds raised on a short-term basis, which have been used for long-term investments.
- 18. The Company has not made any preferential allotment of shares during the year.
- 19. The Company has not issued any Debenture.
- 20. The Company has not raised any money by way of public issue during the year.
- 21. According to the information and explanations given by the management to us, we report that no fraud on or by the company has been noticed or reported during the course of our audit.

For Goswami Biswas & Associates

Chartered Accountants

CA. Ansuman Biswas

Partner

Firm Registration No - 327190E

Place: Kolkata

Date: 30th May, 2013

Membership No. 063428

ELECTRICALS AND ELECTRONICS (INDIA) LIMITED Balance sheet as at 31st March, 2013

(Amount in Rs)

- 1			* 0000 COT 500000 COT 500000	(Amount in Rs
Particulars	and the second	Note No.	As at 31st March, 2013	As at 31st March, 2012
I. EQUITY AND LIABILITIES				
1 Shareholders' funds (a) Share capital (b) Reserves and surplus		2 3	87,950,830 258,121,878	87,950,830 259,071,825
2 Non Current liabilities (a) Deferred tax liabilities (net) (b) Long term provisions		4 5	14,385 297,040	10,649 380,913
3 Current liabilities (a) Other current liabilities		6	20,590,025	5,782,000
	TOTAL		366,974,158	353,196,216
II. ASSETS				
1 Non-current assets (a) Fixed assets		7 8 9	86,579 247,086,222 446,306	126,714 190,623,133 440,98
(a) Inventories(b) Cash and cash equivalents(c) Short term loans and advances		10 11 12	192,850 346,140 118,816,062	3,196,67 6,443,32 152,365,37
	TOTAL		366,974,158	353,196,21
Significant Accounting Policies Notes on Financial Statements		1 2 to 28		

As per our report of even date

For Goswami Biswas & Associates

Chartered Accountants


Firm Registration No. 327190E

CA. Ansuman Biswas

Partner

Membership No. 063428

Place: Kolkata Date : 30/05/2013 For and on behalf of the board of directors



ELECTRICALS AND ELECTRONICS (INDIA) LIMITED Statement of Profit and Loss For The Year Ended 31st March, 2013

(Amount in Rs)

SQ.435	(Amount in Ks						
	Particulars (1)	Note . No.	For the year ended 31st March, 2013	For the year ended 31st March, 2012			
1.	Revenues:						
	Revenue from operations	13	6,707,725	7,379,596			
	Other income	14	40,879	81,467			
11.	Total Revenue		6,748,604	7,461,063			
111.	Expenses:	1					
	Purchase of shares		2,476,459	40			
	Decrease / (increase) in inventory	15	3,003,829	2,170,800			
	Loss on dealing in derivatives Employee benefit expenses	16	144,000	4,628,870 60,000			
	Other expenses	17	1,519,749	337,381			
	Depreciation	7	40,135	61,512			
IV.	Total Expenses		7,184,172	7,258,563			
٧.	Profit before tax and provisions	}	(435,568)	202,499			
	Provision against standard assets	19	(83,873)	380,913			
VI.	Profit before tax		(351,695)	(178,414)			
VII.	Tax expense:						
- 3	-Current tax		86,319	25,173			
	-Deferred Tax		3,736	14,594			
VIII.	Profit(loss) for the year		(441,750)	(218,180)			
IX.	Earnings per equity share:	18	L'ALEDIAN T				
	- Basic & Diluted		(0.05)	(0.02)			
	Significant Accounting Policies	1					
	Notes on Financial Statements	2 to 28					

As per our report of even date

For Goswami Biswas & Associates

Chartered Accountants Firm Registration No. 327190E

CA. Ansuman Biswas

Partner

Membership No. 063428

Place : Kolkata Date : 30/05/2013 For and on behalf of the board of directors

ELECTRICALS AND ELECTRONICS (INDIA) LIMITED

ELECTRICALS AND ELECTRONICS (INDIA) LIMITED

Cash Flow Statement for the year ended March 31, 2013

		For the year ende	ed March 31,
		2013	2012
A.	Cash flows from operating activities	Rs.	Rs.
	Profit before taxation and after exceptional items	(351,695)	(178,414)
	Adjustments for :		
	Provision for Standard Assets	(83,873)	380,913
	Depreciation	40,135	61,512
	Dividend income	40,879	81,467
	Operating profit before working capital changes	(354,554)	345,479
	Adjustments for:		
	(Increase)/Decrease in Long Term Loans & Advances	86,319	4,153,658
	(Increase)/Decrease in Short Term Loans & Advances	33,549,317	(4,942,497)
	Increase/(Decrease) in Other Current Liabilities	14,808,025	1,840,888
	(Increase)/Decrease in Inventories	3,003,829	2,170,800
	(Increase) / Decrease in Net Current Assets	51,447,490	. 3,222,849
	Cash generated from Operations	51,092,936	3,568,328
	Direct taxes paid	(91,639)	(25,173)
	Net cash from operating activities	51,001,297	3,543,155
В.	Cash flows from investing activities		9.
	Purchase / sale of fixed assets	-	-
	Reduction / (Additions) of investments	(56,463,090)	(000,000)
	Dividend received	(40,879)	(81,467)
	Net cash (used in) / from investing activities	(56,503,969)	(881,467)
C.	Cash flows from financing activities	Nil	Nil
	Net cash (used in) / from financing activities	Nil	Nil
	Net increase in cash and cash equivalents	(5,502,672)	2,661,687
	Cash and cash equivalents at the beginning of the year	6,443,326	3,781,638
	Cash and cash equivalents at the end of the year	346,140	6,443,326

Notes:

- 1 Components of cash and cash equivalents include cash, bank balances in current and deposit accounts as disclosed under Schedule 11 of the notes on financial statements.
- 2 The above cash flow statement has been prepared under the indirect method as set out in accounting standard 3 on "Cash Flow Statement".

As per our attached report of even date

For Goswami Biswas & Associates

Chartered Accountants

Firm Registration No. 327190E

CA. Ansuman Biswas

Partner

Membership No. 063428

Place : Kolkata Date : 30/05/2013 For and on behalf of board of directors

Mah

John Re

hi Ago

ELECTRICALS AND ELECTRONICS (INDIA) LIMITED

Notes on financial statements for the year ended 31st March, 2013

1 Significant accounting policies

a) Basis of accounting and preparation of financial statements

The financial statements have been prepared to comply in all material respects with the Accounting Standards notified by the Companies Accounting Standards Rules, 2006 and the relevant provisions of the Companies Act, 1956. The financial statements have been prepared under the historical cost convention on an accrual basis except in case of assets for which provision for impairment is made and revaluation is carried out. The accounting policies applied by the Company are consistent with those used in the previous year.

b) Use of estimates

The preparation of financial statements in conformity with generally accepted accounting principles requires management to make estimates and assumptions that affect the reported amounts of assets and liabilities and disclosure of contingent liabilities at the date of the financial statements and the results of operations during the reporting period. Although these estimates are based upon management's best knowledge of current events and actions, actual results could differ from these estimates.

c) Fixed assets

Fixed assets are stated at cost of acquisition inclusive of duties (net of CENVAT and other credits, wherever applicable), taxes, incidental expenses, erection / commissioning expenses and borrowing costs etc. up to the date the assets are ready for their intended use.

d) Depreciation

Depreciation on Fixed Assets is provided on written down value method at the rates prescribed in Schedule XIV of the Companies Act, 1956 or at rates determined based on the useful life of the assets, whichever is higher.

In case of impairment, If any, depreciation is provided on the revised carrying amount of the assets over their remaining useful life.

e) Impairment of assets

The carrying amount of assets is reviewed at each balance sheet date to determine if there is any indication of impairment thereof based on external / internal factors. An impairment loss is recognized wherever the carrying amount of an asset exceeds its recoverable amount, which represents the greater of the net selling price of assets and their 'value in use'. The estimated future cash flows are discounted to their present value at appropriate rate arrived at after considering the prevailing interest rates and weighted average cost of capital.

Items of inventories are valued at lower of cost or market rate whichever is lower.

Biswag

g) Investments

Investments that are readily realisable and intended to be held for not more than a year are classified as current investments. All other investments are classified as long-term and non-current. Current investments are carried at lower of cost and fair value determined on an individual investment basis. Long-term and other non-current investments are carried at cost, but provision for diminution in value is made to recognise a decline other than temporary in the value of such investments.

h) Revenue recognition

Revenue is recognised to the extent that it is probable that the economic benefits will flow to the Company and the revenue can be reliably measured.

i) Earnings per share

Earning per share is calculated by dividing the net profit or loss for the period attributable to equity shareholders, by the weighted average number of equity shares outstanding during the period. Gran Pri Agran

For the purpose of calculating diluted earning per share, the net profit or loss for the period attributable to equity shareholders and the weighted average number of share outstanding during the period are adjusted for the effects of all diluted potential equity shares.

j) Taxation

Tax expense comprises of current and deferred tax.

Current income-tax are measured at the amount expected to be paid to the tax authorities in accordance with the Indian Income Tax Act, 1961.

Deferred tax is recognized on a prudent basis for timing differences, being difference between taxable and accounting income/expenditure that originate in one period and are capable of reversal in one or more subsequent period(s). Deferred tax asset is recognised on carry forward of unabsorbed depreciation and tax losses only if there is virtual certainty that such asset can be realised against future taxable income. Unrecognised deferred tax asset of earlier periods are re-assessed and recognised to the extent that it has become reasonably certain that future taxable income will be available against which such deferred tax assets can be realised.

MAT credit is recognised as an asset only when and to the extent there is convincing evidence that the Company will pay normal income tax during the specified period. In the period in which the Minimum Alternative tax (MAT) credit becomes eligible to be recognized as an asset in accordance with the recommendations contained in guidance Note issued by the Institute of Chartered Accountants of India, the said asset is created by way of a credit to the profit and loss account and shown as MAT Credit Entitlement. The Company reviews the same at each balance sheet date and writes down the carrying amount of MAT Credit Entitlement to the extent there is no longer convincing evidence to the effect that Company will pay normal Income Tax during the specified period.

k) Cash and cash equivalents

Cash and cash equivalents in the balance sheet comprise cash at bank and In hand and short-term investments with an original maturity of three months or less.

I) Contingent liabilities

Liabilities which are material and whose future outcome cannot be ascertained with reasonable certainty, are treated as contingent and disclosed by way of notes to the accounts.

m) Provisions

A provision is recognised when the company has a present obligation as a result of past event and it is probable that an outflow of resources will be required to settle the obligation, in respect of which reliable estimate can be made. Provisions (excluding retirement benefits) are not discounted to its present value and are determined based on best estimate required to settle the obligation at the balance sheet date. These are reviewed at each balance date and adjusted to reflect the current best estimates.

" bhah

gom Rei Hom

Biswes & County of Accounty.

KOlkata Kolkata

ELECTRICALS AND ELECTRONICS (INDIA) LIMITED

Notes on financial statements for the year ended 31st March, 2013

2 Share Capital

a)	Particulars	As at 31st	March 2013	As at 31st	March 2012
	The state of the s	Nümber	Amount (Rs)	Number	Amount (Rs)-
	Authorised				
	Equity Shares of Rs 10 each	8,800,000	88,000,000	8,800,000	88,000,000
	Issued, subscribed & paid up Equity Shares of Rs 10 each fully paid	8,795,083	87,950,830	8,795,083	8 7,950,83 0
ĺ	Total	8,795,083	87,950,830	8,795,083	87,950,830

The Company has only one class of equity shares having a par value of Rs. 10 per share. Each shareholder is eligible for one vote per share and is entitled to dividend and to participate in surplus, if any, in the event of winding up.

b) The reconciliation of the number of shares outstanding is set out below :

Particulars	Equity	Shares The
raticulais	Number	Amount (Rs)
Shares outstanding at the beginning of the year	8,795,083	87,950,830
Shares outstanding at the end of the year	8,795,083	87,950,830

c) The details of Shareholders holding more than 5% shares:

and the second second	with As' at 31st	March 2013	As at 31st	March 2012
Name of shareholder	No. of Shares	% of Holding	No. of Shares held	% of Holding
Punni Sanghaví	651,250	7.40	651,250	7.40
Burlington Finance Ltd	500,000	5.68	500,000	5.68
Ashwani Minda	500,000	5.68	500,000	5.68

Reserves & surplus	As at 31st March 2013	As at 31st March 2012
	Amount (Rs)	Amount (Rs)
a) Capital reserve		
Opening Balance	22,500,630	22,500,630
Closing Balance	22,500,630	22,500,630
b) Amaigamation reserve		
Opening Balance	225,752,095	225,752,095
Closing Balance	225,752,095	225,752,095
c) Special reserve u/s. 45-IC(i) of RBI Act		
Opening Balance	1,203,446	1,170,899
Additions during the year		32,546
Closing Balance	1,203,446	1,203,446
d) Surplus as per Statement of Profit & Loss		
Opening balance	9,615,655	9,866,382
Add: Net Profit for the current year	(441,750)	(218,180)
Less :Transfer to Special Reserve u/s 45 1C of RBI Act		(32,546)
Less :Adjustments relating to earlier year	(508,196)	l.
Closing balance	8,665,708	9,615,655
Total	258,121,878	259,071,825

Dhal.

Gran Ri Agrand

4 Disclosure under AS 22 for Deferred tax (liability) / asset In accordance with AS-22 on ' Accounting for taxed on Income' by the Institute of Chartered Accountants of India, net deferred tax, has been accounted for, as detailed below:

Particulars	For the year ended 31st March 2013	ended 31st
Control Contro	Amount (Rs)	-Amount (Rs)
Deferred Tax Liability on account of:		
Depreclation	14,385	10,649
Net Deferred Tax Liability	14,385	10,649

5	Long-term provisions	As at 31st March 2013	As at 31st March 2012
- 1	and the same of th	Amount (Rs.)	Amount (Rs.)
- [Provision for Standard Assets	297,040	380,913
-	Total	297,040	380,913

6	Other current llabilities	As at 31st March 2013 Amount (Rs)	As at 31st March 2012 Amount (Rs)
	Advance to a body corporate Payable to other bodies corporate for purchase of investments	3,700,000 16,764,525	4,781,000 800,000
	Statutory dues	9,000	9,000
	Due for expenses	116,500	192,000
	Total	20,590,025	5,782,000

7 Fixed Assets

Separately annexed

	As at 31st	March,2013	As at 31st	March 2012	
Non current investment	No. of Shares	Amount (Rs)	No. of Shares held	Amount (Rs)	
A.Investment in Equity Shares (a)Quoted,fully paid up,at cost					
(FV Rs.10,unless otherwise stated)					
Asian Oilfield Services Ltd	-	-	200	6,010	
Balaji Amines Ltd		-	1,000	39,124	
Bellary Steels Ltd	-	*	10,000	10,7 0 0	
Blue Chip India Ltd	-		188	122	
Chem Plast Senmar Ltd	10,000	90,675	10,000	90,675	
Commitment Finance Ltd	188,100	376,200	i i		
Consortium Vyapaar Ltd	146,000	365,000	-		
ECE Industries Ltd		-	418	43,170	
Excel Glass Ltd	-	-	2,500	16,400	
Greaves Cotton Ltd	800	245,928	800	245,928	
GV Films Ltd	-	-	12,000	120,000	
Nocil Ltd	-	-	3,000	63,300	
Orient Abrasives Ltd	-	-	7,500	73,350	
Rishi Laser Ltd	•	-	10,500	853,650	
Shri Rajeswaranand Paper Mills Ltd	100	1,000	100	1,000	
Texmaco Limited	-		8,000	949,548	
Texmaco Rail & Engg Ltd	- [8,000	80,000	
Total (a)		1,078,803		2,592,977	

Unquoted,fully paid up,at cost	1		1	1
(FV Rs.10,unless otherwise stated)		}		1
i) Subsidiaries		1		
Gajraj Niketan Ltd	49,994	499,940	1	7
ii) Others	40,034	499,940		
Anu Industries Ltd	894,000	4,090,500	_	_
Aristo Fincorp Pvt. Ltd	732,607	3,856,821		
Heaven Suppliers Pvt. Ltd	321,925	1,609,625		_
J. A. Builders Ltd	31,000	11,050,000	10,000	10,000,000
Jay Ace Technologies Ltd	59,000	5,900,000		
Jay Auto Components Ltd.	4,115,000	47,000,000	4,050,000	40,500,000
Jay Fe Cylinders Ltd	364,103	15,500,085	364,103	15,500,085
Jay Iron & Steels Ltd	1,159,500	5,797,500		
Jay Nikki Industries Ltd	179,000	17,900,000		
JPM Automobiles Ltd	37,900	3,700,000		
JPM Tools Ltd	54,000	28,350,000	27,000	- 27,000,000
Lizer Cylinders Ltd	2,578,002	90,230,070	2,578,002	90,230,070
Mastermind Commodeal Pvt. Ltd			3,200	800,000
MEW Tools (P) Ltd	15,650	782,500	- 4	-
Panchmukhi Management Ser. Private Limited	4,000	4,000,000	4,000	4,000,000
Shree Vinayak Trading Pvt. Ltd	14,220	284,400	•	
Total (b) [240,551,441		188,030,155
B. Investment in Mutual Funds Unquoted,fully paid up,at cost		200		
HDFC Cash Management Fund Treasury	228,838	5,455,978	•	-
Advantage Fund Total (C		5,455,978		
Total (a+b)		247 096 222		100 622 122
Total (ato)		247,086,222		190,623,132
Aggregate amount of quoted investments	1	1,078,803	1	2,592,977
Aggregate market value of quoted investments	1	952,775	}	1,929,464
Aggregate NAV of investments in mutual fund	1	5,745,129		-
Aggregate amount of unquoted investments		240,551,441		188,030,155

9	Long-term loans and advances.	As at 31st March 2013	As at 31st March 2012
		Amount (Rs)	Amount (Rs)
	(Unsecured, considered good)		
	Advance Payment of taxes (Net)	446,306	440,986.50
	Total	446,306	440,987

10	Investigation of the Company of the	As at 31st	March 2013	As at 31st	March 2012
U	Inventories	"Nos.	*Amount **	Nos.	Amount
	Equity Instruments				
	Quoted,fully paid up (FV Rs 10,unless otherwise stated)			<u>j</u>	
	At lower of cost or net realizable value				
	ADI.Finechem Ltd	1,4	-	1,500	21,000
	Amlucki investment Ltd		-	2,500	37,500
	Ansal properties and Infra Ltd[Rs. 5/-]	18		900	22,500
	APL Appolo Tube Ltd	(*		5,500	333,325
	Asahi Songwon Colors Ltd.	-	-	1,000	33,600
	Basant Agrotech Ltd [Rs.1/-]	-	-	50,000	185,500.
	B P L Ltd	- 1	-	4,125	65,381
1	Delton Cables Ltd		-	750	41,625
Ì	Divis Laboratory Ltd [Rs.2/-]	-	3	180	60,746
	English Indian Clay Ltd [Rs.2/-]	-	-	2,250	44,550



ROLL AND ELECTRONICS (NO.

ham to form

Garware Shipping Ltd			7.300			
Garware Shipping Ltd	Eon Electric Ltd		3	-	500	14,725
GGL Hotel & Resort Co. Ltd Gillanders Arbuthnot Ltd G K W G	WARMAN PROPERTY OF THE PROPERT			•		
Sillanders Arbuthnot Ltd		- 1	-		200,000	278,000
Gint Fillament	(a) (b)		-		500	
G K W Govind Rubber	The state of the s				5,000	22,500
Govind Rubber	ACCESS ANY CO.	- 1	×		1,440	8,856
Humatsingka Seide Ltd [Rs 5/-] Indo Borax & Chem Ltd - 2,900 23,200 Ind Borax & Chem Ltd - 2,934 122,098 J K Lakshmi Cement Ltd [Rs 5/-] - 10,000 24,000 J K Lakshmi Cement Ltd [Rs 5/-] - 100,000 24,000 Kindska Forthers Ltd [Rs 5/-] - 100 3,690 Kindskar Forous Ltd [Rs 5/-] - 10,000 19,000 Kindskar Forous Ltd [Rs 5/-] - 10,000 109,300 Morally Bharat Engineering Co. Ltd - 1,000 36,700 Moreator Lines Ltd. - 5,000 14,560 Moreator Lines Ltd. - 5,000 14,560 Moreator Lines Ltd. - 5,000 12,626 Moreator Lines Ltd. - 5,000 14,180 Narmada Giletine Ltd - 5,000 14,180 Narmada Giletine Ltd - 2,000 43,000 Ng C Ltd. - 2,000 33,800 Ng C Ltd. - 2,000 34,900 <			-		1,000	11,070
Indo Borax & Chem Ltd	Washington Colde Ltd (Do 5/-1				2,000	
J.C.T.Ltd. J.K. Labshmi Cement Ltd [Rs 5/-] K. Kanika Infra & Power Ltd. Kirloskar Brothers Ltd [Rs 2/-] Kirloskar Brothers Ltd [Rs 5/-] Kopen LTD. Kopen L		55 × 1	-	,	2,934	
J.K. Lakshmi Cement Ltd [Rs 5/-] Knieks Power Ltd (- 1			10,000	
Kanika Infra & Power Ltd. Krioskar Fortors Ltd [Rs 2/] Krioskar Fortous Ltd [Rs 5/] Kopran LTD. - 1,250 8,988 Menally Bharat Engineering Co. Ltd - 1,000 38,760 Menally Bharat Engineering Co. Ltd - 1,000 38,760 Moretar Lines Ltd 5,000 14,180 Moretar Lines Ltd 5,000 14,180 Moretar Lines Ltd 5,000 14,180 Normada Gleteins Ltd - 5,000 14,190 Normada Gleteins Ltd - 5,000 16,200 Normada Gleteins Ltd - 5,000 Normada Glete			-	-		
Kirloskar Brothers Ltd [Rs 2/-] Kirloskar Ferrous Ltd [Rs 5/-] Kirloskar Ferrous Ltd [Rs 5/-] Kopran LTD. Morally Bharat Engineering Co. Ltd Microskar Ferrous Ltd [Rs 5/-] Kopran LTD. Morally Bharat Engineering Co. Ltd Microskar Lines Ltd. Morally Bharat Engineering Co. Ltd Narmada Giletine Ltd Noco Corporation Ltd [Rs 2/-] Nicos Corporation Ltd Discose Spong Iron & Steel Ltd Discose Disc			-		100,000	
Kinetic Engineering Ltd Kirloskar Ferrous Ltd [Rs 5/-] Kopran LTD. Kopran LTD. Morally Bharat Engineering Co. Ltd Morally Bharat Engineering Co. Ltd Morally Bharat Engineering Co. Ltd Morator Lines Ltd. Morally Bharat Engineering Co. Ltd Morator Lines Ltd. Morator Lines Ltd. Morator Lines Ltd. Morator Steels Ltd Soo. 12,625 Morator Steels Ltd Soo. 14,180 Narmada Giletine Ltd Soo. 25,025 Nicho Ltd. N R C Ltd. Soo. 14,000 Al,900 N R C Ltd. Soo. 106,200 Crissa Spong Iron, & Steel Ltd Soo. 106,200 Crissa Spong Iron, & Steel Ltd Soo. 106,200 Pala Engineering Ltd [Rs 1/-] Pala Credit and Capital Ltd Soo. 106,200 Pala Engineering Ltd [Rs 1/-] Pala Credit and Capital Ltd Premier Ltd Premier Ltd Premier Ltd Premier Ltd Prakash Industries Ltd Reliance Broadcast Network Ltd Reliance Broadcast Network Ltd Reliance Broadcast Network Ltd Reliance Communication Ltd Reliance Communication Ltd Reliance Media Works Ltd Reliance Media Works Ltd Reliance Media Works Ltd Reliance Media Works Ltd Soo. 19,200 Robbin Spinning Ltd Soo. 19,200 Sanota International Ltd Soo. 11,760 Sanota Global Infraprojects Ltd Shivalik Bimetal Ltd [Rs 2/-] Shivalik Bimetal Ltd [Rs 2		1	-		2.7	
Kirloskar Ferrous Ltd [Rs 5/-] 10,000 109,900 10			•			
Kapran LTD.					E conserved	
Monally Bharat Engineering Co. Ltd 1,000 36,760 12,625 12,625 12,625 12,625 12,625 12,625 12,625 14,180 1		1	×. •	-		anno Stanonica
Mercator Lines Ltd	Monally Bharat Engineering Co. Ltd		-			
Modern Steels Ltd		- [
Nico Corporation Ltd [Rs 2/-] Nirdon Ltd. Nico Corporation Ltd [Rs 2/-] Nirdon Ltd. N B C Ltd. Orissa Spong Iron & Steel Ltd Patel Engineering Ltd [Rs 1/-] Poly Link Polymers Ltd Prakash Industries Ltd [Rs 2/-] Priby Industries Ltd [Rs 2/-] Priby Industries Ltd [Rs 2/-] Prakash Ind	Modern Steels Ltd			-		
Nicoo Corporation Ltd [Rs 2/-] Nirlon Ltd. Noiga Toll Bridge Ltd Noiga Toll Roiga Toll Rate I Engineering Ltd [Rs 1/-] Poly Link Polymers Ltd Propakash Industries Ltd Noiga Toll Reliance Ltd Noiga Toll Reliance Stoutions Ltd Noiga Toll Reliance Broadcast Network Ltd Reliance Broadcast Network L	Narmada Giletine Ltd	. [*	-		
Notice Toll Bridge Ltd	Nicco Corporation Ltd [Rs 2/-]			*		
No. 10 10 10 10 10 10 10 10	Nirlon Ltd.		-			
No. 1	Noida Toll Bridge Ltd	ſ	-			
Orissa Spong Iron & Steel Ltd Pal Credit and Capital Ltd Pal Credit and Capital Ltd Poly Link Polymers Ltd Poly Link Polymers Ltd Premier Ltd Premier Ltd Primier	N R C Ltd.	1	*	-		
Pal Credit and Capital Ltd Patel Engineering Ltd [Rs 1/-] Poly Link Polymers Ltd Prakash Industries Ltd Premier Ltd Prithin Information Solutions Ltd Bama Newsprint & Papers Ltd Bama Newsprint &			-	¥		
Pally Link Polymers Ltd	Pal Credit and Capital Ltd	1	-			280
Poly Link Polymers Ltd	Patel Engineering Ltd [Rs 1/-]		•	-		
Prakash filtutise sub Premier Ltd	Poly Link Polymers Ltd		#	-		
Prijith Information Solutions Ltd			•	•		
Rama Newsprint & Papers Ltd		- }	~	•		
Rania Sugar Ltd Reliance Broadcast Network Ltd Reliance Gommunication Ltd Reliance Media Works Ltd Reliance Media Morks Ltd Reliance Media Works Ltd Reliance Media Morks Ltd Reliance	Prithvi Information Solutions Ltd				22-2000000	
Raria Sugar Ltd Reliance Broadcast Network Ltd Reliance Communication Ltd Reliance Media Works Ltd Ricoh India Ltd. Ruchi Soya Industries Ltd [Rs 2/-] Ruchi Soya Industries Ltd [Rs 2/-] Ruchi Soya Industries Ltd [Rs 2/-] Ruchi Soya Industries Ltd Ruchi Soya Industries Industries Industries Ltd Ruchi Soya Industries Industries Industries Industries Industries Industr	Rama Newsprint & Papers Ltd	l l	Œ	•		
Reliance Communication Ltd Reliance Communication Ltd Reliance Media Works Ltd Ricoh India Ltd. Ruchi Soya Industries Ltd [Rs 2/-] Ruchi Soya Industries Ltd Ruchi Soya Industries Industries Industries Ltd Ruchi Soya Industries Industries Industries Industries Indust	Rana Sugar Ltd		; -	•		7,040
Reliance Media Works Ltd Ricoh India Ltd. Ruchi Soya Industries Ltd [Rs 2/-] Ruchi Soya Industries Ltd Ruchi Soya Indust				-		04.040
Reliable Methale Works Etc Fiscoh India Ltd. - - 12,500 343,750 Ruchi Soya Industries Ltd [Rs 2/-] - - 1,400 31,360 Salora International Ltd - - 500 9,850 Sambadam Spinning Ltd - - 500 14,700 Sancia Global Infraprojects Ltd - - 5,000 1,780 Shivalik Bimetal Ltd [Rs 2/-] - - 5,000 22,500 Sanjivani Parenteral Ltd - - 2,000 22,500 Shree Rama Multi Ltd - - 2,000 22,500 Shree Rama Multi Ltd - - 7,200 138,276 Silverline Technologies Ltd [Rs 1/-] - - 7,200 138,276 Summit Securities Ltd - - 7,200 138,276 Summit Securities Ltd - - 5,000 104,750 Sunflag Iron & Steel Ltd - - 2,000 28,000 Syschem (India) Ltd - - 2,000 28,000 Syschem (India) Ltd - - 10,000 4,100 Tata Tele Services Ltd - - 10,000 4,100 Tata Tele Services Ltd - - 1,000 18,830 Total Tele Services Ltd - - 5,000 20,250 Total Tele Mills Ltd - - 5,000 20,250 Total Tele Services Ltd - - 5,000 20,250 Total Tele Mills Ltd - - 5,000 20,250 Total Tele Mills Ltd - - 5,000 20,250 Total Tele Mills Ltd - - 5,000 5,440 Total Tele Mills Ltd - - 5,000 Total Tele Mills Ltd - -	Reliance Communication Ltd	ł		•		P. 47
Ruchi Soya Industries Ltd [Rs 2/-]	Reliance Media Works Ltd		•	- ,		
Salora International Ltd	Ricoh India Ltd.	ſ	·			11-12-12-12-12-12-12-12-12-12-12-12-12-1
Sambadam Spinning Ltd Samb	Ruchi Soya Industries Ltd [Rs 2/-]	1		9:		
Sambadalin Spirming Let Sancia Global Infraprojects Ltd		}		•		
Sahitalis Biobat Hirapiects Shivalik Bimetal Ltd [Rs 2/-] Sanjivani Parenteral Ltd Shree Rama Multi Ltd Silverline Technologies Ltd [Rs 1/-] Spicejet Ltd Spicejet Ltd Summit Securities Ltd Summit Se			-	-		
Sanjivani Parenteral Ltd	Sancia Global Infraprojects Ltd	1		•		11,760
Saniyanii Patenteral Etd Shree Rama Multi Ltd Shree Rama Multi Ltd Silverline Technologies Ltd [Rs 1/-] Spicejet Ltd Spicejet Ltd Summit Securities Ltd Summit Securities Ltd Summit Securities Ltd Sunflag Iron & Steel Ltd Syncom Formulation Ltd Syschem (India) Ltd Tata Tele Services Ltd Tuni Textile Mills Ltd Syschem (India)				•		00.500
Silverline Technologies Ltd [Rs 1/-] - - 70 149		1	-	•	11500000	
Silvertine Technologies Ltd [RS 17] - - 7,200 138,276			-			9001 00026
Spice Ltd Summit Securities Ltd Summit Securiti	Silverline Technologies Ltd [Rs 1/-]	ł	•	•	l control of the cont	
Sunflag Iron & Steel Ltd 2,500 29,500 Syncom Formulation Ltd 2,000 28,000 Syschem (India) Ltd 10,000 4,100 Tata Tele Services Ltd 100 1,469 Tuni Textile Mills Ltd 9,500 192,850 1,000 18,830 United Phosphorus Ltd [Rs2/-] 1,000 18,830 Videocon Industries Ltd 500 85,750 Visaka Industries Ltd 500 20,250 Vybra Automet Ltd 1,000 5,440 Wire & Wireless (India) Ltd 500 XI Energy Ltd 2,000 17,400 Yashraj Containers Ltd 2,000 17,400			-	-	And the second	100000000000000000000000000000000000000
Syncom Formulation Ltd Syschem (India) Ltd Tata Tele Services Ltd Tuni Textile Mills Ltd Syschem (India) Ltd Total Tele Services Ltd Tuni Textile Mills Ltd Syschem (India) Ltd Total Tele Services Ltd Tuni Textile Mills Ltd Syschem (India) Ltd Sys	Summit Securities Ltd	1	•	-		15
System (India) Ltd 10,000 4,100 Tata Tele Services Ltd 100 1,469 Tuni Textile Mills Ltd 9,500 192,850 United Phosphorus Ltd [Rs2/-] 1,000 18,830 Videocon Industries Ltd 500 85,750 Visaka Industries Ltd 500 20,250 Vybra Automet Ltd 1,000 5,440 Wire & Wireless (India) Ltd 500 XI Energy Ltd 1,500 8,025 Yashraj Containers Ltd 2,000 17,400	Sunflag Iron & Steel Ltd			•	and the second second	
Syschem (India) Ltd - - 10,000 4,100 Tata Tele Services Ltd - 100 1,469 Tuni Textile Mills Ltd 9,500 192,850 - - United Phosphorus Ltd [Rs2/-] - - 1,000 18,830 Videocon Industries Ltd - - 500 85,750 Visaka Industries Ltd - - 500 20,250 Vybra Automet Ltd - - 1,000 5,440 Wire & Wireless (India) Ltd - - 500 8,025 XI Energy Ltd - - 2,000 17,400 Yashraj Containers Ltd - - 2,000 17,400	Syncom Formulation Ltd	- 1	1-			
Tuni Textile Mills Ltd 9,500 192,850 - 1,000 18,830 United Phosphorus Ltd [Rs2/-] - 1,000 18,830 Videocon Industries Ltd - 500 85,750 20,250 Visaka Industries Ltd - 500 20,250 Vybra Automet Ltd - 1,000 5,440 Wire & Wireless (India) Ltd - 500 - 1,500 8,025 Visaka Industries Ltd - 2,000 17,400 Yashraj Containers Ltd - 2,000 17,400				-		
United Phosphorus Ltd [Rs2/-] Videocon Industries Ltd Visaka Industries Ltd Vybra Automet Ltd Vire & Wireless (India) Ltd XI Energy Ltd Yashraj Containers Ltd - 1,000 18,830 85,750 20,250 - 1,000 5,440 - 1,000 5,440 - 1,500 8,025 2,000 17,400		- 1		•	100	1,469
Wideocon Industries Ltd - 500 85,750 Visaka Industries Ltd - - 500 20,250 Vybra Automet Ltd - - 1,000 5,440 Wire & Wireless (India) Ltd - - 500 - XI Energy Ltd - - 1,500 8,025 Yashraj Containers Ltd - 2,000 17,400	Tuni Textile Mills Ltd		9,500	192,850		
Videocon Industries Ltd - - 500 85,750 Visaka Industries Ltd - - 500 20,250 Vybra Automet Ltd - - 1,000 5,440 Wire & Wireless (India) Ltd - - 500 - XI Energy Ltd - - 1,500 8,025 Yashraj Containers Ltd - - 2,000 17,400	United Phosphorus Ltd [Rs2/-]	ŀ	•	-		
Visaka Industries Ltd - - 1,000 5,440 Vybra Automet Ltd - - 500 - Wire & Wireless (India) Ltd - - 1,500 8,025 XI Energy Ltd - - 2,000 17,400 Yashraj Containers Ltd - - 2,000 17,400	1 No.		7 -	-		
Wybra Atlomet Etd - 500 - Wire & Wireless (India) Ltd - 1,500 8,025 XI Energy Ltd - 2,000 17,400 Yashraj Containers Ltd - 2,000 3,196,679	Visaka Industries Ltd			*	or a section	
Wire & Wireless (India) Ltd - - 500 - XI Energy Ltd - - 1,500 8,025 Yashraj Containers Ltd - - 2,000 17,400			•			5,440
XI Energy Ltd 1,500 8,025 Yashraj Containers Ltd 2,000 17,400			•		l.	0.005
Yashraj Containers Ltd - 2,000 17,400	XI Energy Ltd	1	•		10070 110	
Total 192,850 3,196,679	Yashraj Containers Ltd		-	-	2,000	
				192,850		3,196,679

Biswas & Goodhall Biswas & Goo

Dhah

Gran Ri Agames

NO ELECTRONICS IND

ELECTRICALS AND ELECTRONICS (INDIA) LIMITED

Notes forming part of the financial statement for the year ended 31st March, 2013

FIXED ASSETS (As referred in point no. 7 of notes on financial statement

Fixed Assets

	模型的企业	Gross Block		Accu	mulated Depreci	ation	Net Net	Block
Particulars	Balance as at 1st April 2012	Addition's/ (Disposals)	Balance as at 31st March 2013	Balance as at 1st April 2012	Depreciation for the year	Balance as at 31st March 2013	Balance as at 1st April 2012	Balance as at 31st March 2013
	Amount (Rs)	Amount (Rs)	Amount (Rs)	Amount (Rs)	Amount (Rs)	Amount (Rs)	Amount (Rs)	Amount (Rs)
Tangible Assets								
Computer	630,509	_	630,509	570,616	23,957	594,573	59,893	35,936
Plant & Machinery	22,387	-	22,387	13,014	1,304	14,318	9,373	8,069
Vehicles	500,263	*	500,263	442,814	14,874	457,689	57,449	42,574
Total	1,153,159	不可能的 與	1,153,159	1,026,445	40,135	1,066,580	126,714	86,579
Previous year	1,153,159	作無數學素	1,153,159	964,932	61,512	1,026,445	188,227	126,714



· Wah

ELECTRONICS (IND)'A

how to your

Cash and cash equivalents	A Control of the Cont	As at 31st March 2013	As at 31st March 2012
	THE OPERATOR OF THE PARTY OF TH	Amount (Rs)	Amount (Rs)
Balance with bank		35,438	6,356,253
Cash on hand	Profes 1900	310,702	87,074
Total		346,140	6,443,327

Short-term loans and advances	March 2013 March	
Althority of the second	Amount (Rs) Amount	it (Rs)
(Unsecured, considered good)		
Others		
Advance to :		
- Bodies corporate	47,200,000 58,5	550,00
- Others	3,500,000 3,5	500,00
Loans to :		
- Bodies corporate	2,626,393 1,0	00,100
- Related party	15,114,941 14,3	40,551
- Others	50,374,728 74,9	74,728
Total	118,816,062 152,3	65,379

Revenue from operations with the state of th	For the year ended 31st March 2013	For the year ended 31 st March 2012
	Amount (Rs)	*Amount (Rs)
Sale of shares	5,704,008	2,786,051
Interest income	1,003,717	4,593,545
Total	6,707,725	7,379,596

14	Other income	For the year of ended 31st March 2013 Amount (Fs)	* March 2012
	Dividend income from other long term investments	40,879	81,467.
	Total	40,879	81,467

Change in inventories		For the year ended 31st March 2012
	Amount (Rs.)	-Amount (Rs.)
Closing inventories		
Shares	192,850	3,196,679
5	192,850	3,196,679
Opening inventories		
Shares	3,196,679	5,367,478
•	3,196,679	5,367,478
Increase\(decrease) in inventories	(3,003,829)	(2,170,800)



V Blake

Rolkata NO

ham Re Ajamel

Employee benefit expenses	For the year lended 31sts March 2013b	For the year ended 31st March 2012
Salaries, bonus and incentives	144,000	Amount (Rs) 60,000
Total	144,000	60,000

Other Expenses	For the year ended 31st March 2013	For the year ended 31st March 2012
the state of the s	Amount (Rs)	Amount (Rs)
Auditor's remuneration		
Statutory audit	25,000	12,000
Tax audit		3,000
Bank charges	2,069	4,713
Bad debts	200,000	ik ee
Demat Charges	2,063	2,074
Donation	278,000	· 1
Filing fees	9,031	4,500
Net loss on sale of non-current investments	413,192	
Miscellaneous expenses	61,980	9,860
Vehicle Maintenance	41,633	29,472
Rates & Taxes	4,100	•
Rent	180,000	
Professional charges	128,654	91,379
Listing fees	18,250	51,552
Postage & telephone	24,280	17,545
Printing & Stationery	26,115	15,801
Depository Charges	34,771	34,245
Travelling & Conveyance	70,610	61,240
Total	1,519,749	337,381

18 Earning per share (EPS)

Particulars state of the state	MAC TO STATE OF THE STATE OF TH	For the year ended 31st March 2013	For the year ended 31st March 2012
Profit after tax	Rs.	(441,750)	(218,180)
Weighted average number of equity shares outstanding during the year	Nos.	8,795,083	8,795,083
Nominal value of equity per share	Rs.	10	10
Basic/diluted earning per share (EPS)	Rs.	(0.05)	(0.02)

19 Provisioning / Write-off of assets

Provision for non-performing assets (NPAs) is made in the financial statements according to the Prudential Norms prescribed by RBI for NBFCs. Additional provision of 0.25% on Standard assets has also been made during the year, as per a new stipulation of RBI on Standard Assets.

Details of provision towards standard assets is as stated below:

Particulars (Fig. 1)	As on 31:03:2012	Profit & Loss Account during	As on 31.03.2013
Provision on Standard Assets as per RBI	380,913	(83,873)	297,040

O Accounts

Kojkata No

e tyme

20 Disclosures of related party transactions:

- a) List of related parties with whom the Company has transacted during the year
 - i) Enterprise owned or significantly influenced by key management personnel:
 a) ARSK & Associates
 - ii) Subsidiary
 - a) Gajraj Niketan Ltd
- The above information regarding related parties have been determined to the extent such parties have been identified on the basis of information available with the Company.
- c) Transactions with related Parties during the year are as follows:-

Nature of Transactions	Enterprise owned or significant influenced by key management personnel	Şubsidiary	Total
Professional charges paid	105,619	į	105,619
	(-)		(~)
Investment in shares		499,940	499,940
		(-)	(-)

d) Year end balances of transactions with related Parties are as follows:-

Nature of Transactions	Enterprise owned or significant Subsidiary influenced by key management personnel	Total
Investment in shares	499,940 (-	499,940

21 Micro, small and medium enterprises

As per information available with the Company there are no amounts payable or paid during the period which are required to be disclosed as per Section 22 of the Micro, Small and Medium Enterprises Development Act, 2006.

22 Gratuity and post-employment benefits plans

As the number of employee is less than 10, and as such no employee benefits are payable under any statute or otherwise and as such the disclosure requirements under AS - 15 (revised) are not applicable.

23 Segment reporting

Since the company has been in operation only in the area of Loans, Investments and dealing in shares, there are no reportable segments, neither primary nor geographical, as per the requirements of Accounting Standards (AS - 17) on Segment Reporting Issued by the Institute of Chartered Accountanta of India

- 24 In the opinion of the Board of Directors, the Current assets and Loans and advances are approximately of the value stated in the accounts if realised in ordinary course of business, unless otherwise stated. According to the management of the Company, the provision for known liabilities is adequate and not in excess/short of the amount considered reasonable/necessary.
- 25 Balances of some of the loans and advances incorporated in the books as per balances appearing in the relevant subsidiary records, are subject to confirmation from the respective parties and consequential adjustments arising from reconciliation, if any. The management, however, is of the view that there will be no material discrepancies in this regard.

· Bhal

ham Rei Agamel

Kolkata

- 26 Figures have been rounded off to nearest rupee.
- 27 The figures wherever appearing in brackets, pertain to previous year.
- 28 Previous year's figures have been regrouped, rearranged and reclassified wherever necessary to make them comparable with the current year figures.

As per our report of even date

For Goswami Biswas & Associates

Chartered Accountants

Firm Registration No. 327190E

CA. Ansuman Biswas

Parlner

Membership No. 063428

Place: Kolkata Date: 30/05/2013 For and on behalf of the board of directors

Del

Bri Agrico



ELECTRICALS & ELECTRONICS (INDIA) LIMITED Schedule to the Balance Sheet of a Non-Banking Financial Company

(As required in terms of Paragraph 9BB of Non-Banking Financial Companies Prudential Norms (Reserve Bank) Directions,1998)

	Particulars	/Rs Ir	lakhs)	
	Liabilities side	Amount	Amo	unt
(1) Loans a	and advances availed by the NBFCs inclusive of interest accrued			,,,,,,
(a)	Debenture: Secured	NIL		NIL
(/	Unsecured	NIL		NIL
	(Other than falling within the meaning of public			
	deposits)			
(b)	Deferred Credits	NIL	l.	NIL
(c)	Terms Loans	NIL		NIL
(d)	Inter-corporate loans and borrowing	NIL		NIL
(e)	Commercial Paper	NIL		NIL
(f)	Public Deposits'	NIL		NIL
(g)	Other loans (Directors & Shareholder)	NIL		NIL
(3)	TOTAL	NIL		NIL
* Please	see Note 1 Below			
(2) Break-u	o of (1)(f) above(Outstanding public deposits inclusive of interest		0	
	thereon but not paid):	3.1		
(a)	In the form of Unsecured debentures	N. A.		N. A.
(b)	to the force of country and debootings to debootings	N. A.		N. A.
	In the form of partly secured debentures, i.e.,debentures where there is a shortfall in the value of security			
	where there is a shortial in the value of security			
(c)	Other public deposits	N. A.		N. A.
Assets S	Side:	Amount or	itstanding	
(3) Break-uj	of Loans and Advances including bills receivables [other than			
those inc	cluded in (4) below]:			
(a) Secu	red			NIL
(b) Unse	cured			1,188
	of Leased Assets and stock on hire and hypothecation loans			N
•	towards EL/HP activities			
(i)	Lease assets including lease rentals under sundry debtors			NIL
(ii)	Stock on hire including hire charges under sundry debtors:			NIL
	(a) Assets on hire			NIL
	(b) Repossessed Assets			NIL
(ili)	Hypothecation loans counting towards EL/HP activities			NIL
(5) Break-up	of Investments:			
Current I	nvestments			
	1 Quoted:			
	(i) Shares: (a) Equity *			2
	(b) Preference			NIL
	2 Unquoted:			
	(i) Shares : (a) Equity			NIL
	(b) Preference			NIL
* include:	s stock-in-trade			
Long Ter	m investments:			
	1 Quoted:			11
	2 Unquoted:	¥		NIL
	(i) Shares : (a) Equity			2,406
	(b) Preference			NIL
	(ii) Debentures and Bonds			NIL
0.8	(iii) Units of mutual funds		6	55
y .	(iv) Government Securities			NIL
	(v) Others - Investments in land			NIL

F. Account

Whah

your Ri Agand

-	se see note 2 below			
Cate	gory		mount net of provis	
		Secured	Unsecured	. Total
	1 Related Parties			
	(a) Subsidiaries	NIL	NIL	
	(b) Companies in the same group	NIL	NIL	
6	(c) Other related parties	NIL	NIL	
	2 Other than related parties	NIL	1,188	1,
	Total	NIL	1,188	1,
(7) Inves	tor group-wise classification of all investments(c	urrent and long-term) in shares and sec	urities(both que
and u	unquoted):			
Pleas	se see note 3 below			
			Market	5
Categ	jory		Value/Breakup or	Book Value(
			fair value or	of Provision
	*-		NAV(Rs.)	(Rs.)
	1 Related Parties**			15 m
	(a) Subsidiaries		NiL	
	(b) Companies in the same group		NIL	
	(c) Other related parties		NIL	· ·
	2 Other than related parties		5,897	2,4
144	Total		5,897	2,
** As	per Accounting Standard of ICAI			
(Pleas	se see Note 3 below)			
	Information			
Partic	culars			Amount
(i)	Gross Non-Performing Assets			
• •	(a) Related Parties			
	(b) Other than related parties			ĺ
(ii)	Net Non-Performing Assets			
()	(a) Related Parties			
	(b) Other than related parties			
(iii)	Assets acquired in satisfaction of debt			1

Notes:

- 1 As defined in Paragraph 2(1)(xii) of the Non-Banking Financial Companies Acceptance of Public Deposits (Reserve Bank) Directions,1998.
- 2 Provisioning norms shall be applicable as prescribed in the Non-Banking Financial Companies Prudential Norms (Reserve Bank) Directions,1998.
- 3 All Accounting Standards and Guidance Notes issued by The Institute of Chartered Accountants of India are applicable including for valuation of investments and other assets as also acquired in satisfaction of debt. However, market value in respect of quoted investment and break up / fair value / NAV in respect of unquoted investment should be disclosed irrespective of wheter they are classified as long term or current in column (5) above.

As per our attached report of even date

Biswas

For Goswami Biswas & Associates

Chartered Accountants

Firm Registration No. 327190E

CA. Ansuman Biswas

Partner

Membership No. 063428

Place: Kolkata Date: 30/05/2013 Whah

DIRECTORS.

Detail		
	2012-13	2011-12
Creditors for expenses		
ARSK & Associates	81,000	162,000
ARSK & Co. The Calcutta Stock Exchange Ltd	10,500	102,000
TDS payable	9,000	9,000
Goswami Biswas & Associates	25,000	30,000
doswami bismas a ribecolatos	125,500	201,000
Creditors		
Orbit Commosale (P) Ltd	2,400,000	4,781,000
Consortium Vyapaar Ltd	700,000	
Manish Merchants (P) Ltd	600,000	MEDICAL TO THE PERSON OF THE P
Suspense Electrica Commetrado (P) Ltd	16,764,525	800,000
Firstline Commotrade (P) Ltd	20,464,525	5,581,000
		TOWN TO THE TOWN
Bank Accounts		(no -
IDBI Bank	216,808	6,127,159
ING Vysya Bank	A Line of the last	229,093
	216,808	6,356,253
Advances		1.00
Corporates		
Commitment Finance Ltd.		1,400,000
Galaxy Dealcom (P) Ltd	1,100,000	200,000
Kartik Chandra Das Pawar Textiles Pvt. Ltd.	750,000	750,000
Pawar Texthes Pvt. Ltd.	1,850,000	2,350,000
Others	1,000,000	
The Pawan Co-op Group Housing Society	3,500,000	3,500,000
	5,350,000	5,850,000
Loans Given		
Shareholder	15.11.011	11010551
Ashwani Minda	15,114,941	14,340,551
Cornerates		
Corporates Lizer Cylinders Ltd	2,626,393	
H.P.Textiles Mills	2,020,030	1,000,000
R.G.Shaw & Sons Pvt. Ltd.	-	100
The content of content of the conten	2,626,393	1,000,100
<u>Others</u>	B €.30 SDC0 €ric P+40.	
Anil Minda	6,665,496	6,665,496
Gayatri Minda	12,684,713	12,684,713
Kaashvi Industries	19,788,519	44,388,519
Vandana Minda	11,236,000	11,236,000
and the state of t	50,374,728	74,974,728
	60 116 060	90,315,379
	68,116,062	90,313,379
Provisions		
Provision for FBT	8,070	8,070
Provision for taxation	46,763	46,763
Provision for Income tax A.Y. 10-11	269,650	269,650
Provision for income tax A.Y. 11-12	669,298	669,298
Provision for income tax A.Y. 12-13	25,173	25,173
Provision for income tax A.Y. 13-14	86,319	
	1,105,273	1,018,954
		ALTONOUS SECTION AND ADDRESS OF THE PARTY OF

And Biswas &

END ELECTRON

In Ri Agrand

Advance taxes paid Income tax A.Y. 04-05 Income tax A.Y. 05-06 Income tax A.Y. 08-09 Income tax A.Y. 09-10 Income tax A.Y. 10-11 Income tax A.Y. 11-12 Advance FBT A.Y.07-08 Advance FBT A.Y.08-09 Advance tax (Uni) TDS A.Y. 12-13 TDS A.Y. 13-14 Advance payment of taxes(net) Share Application made Jay Ace Technologies Limited Jay Auto Components Ltd. Jay Iron & Steels Ltd Jay Nikki Industries Ltd. IPM Automobiles Ltd.	2,019 45,066 18,330 17,511 269,649 695,507 7,500 8,970 117 395,271 91,639 1,551,579 446,306	2,019 45,066 18,330 17,511 269,649 695,507 7,500 8,970 117 395,271 1,459,940 440,987 5,900,000 6,500,000 24,000,000 17,900,000
JPM Automobiles Ltd. JPM Renewable Energy Ltd Synergetics Logistics Solution P. Ltd	18,350,000	1,900,000
Standard Assets Advances Share Application Money Loans	5,350,000 45,350,000 68,116,062 118,816,062	5,850,000 56,200,000 90,315,379 152,365,379
Provision required @ 0.25%	297,040	380,913



Whah





ELECTRICALS & ELECTRONICS (INDIA) LIMITED 1-Apr-2011 to 31-Mar-2012

0.4.4.4	Closing	Cos	t Value		et Value	Market / Cost
Script Name	Stock	Rate	Value	Rate	Value	lower
		00.50	20.000			_
31 Infotech	1200 no 1200 no	32.50	39,000	•		
31 Infotech (Bonus)		14.00	21,000	66.35	99,525	21,000
ADI.Finechem Ltd(H.K. Finchem)	1500 no 2500 no	294.10	735,250	15.00	37,500	37,500
Amlucki Investment Ltd	0.000.000.000.000	52.10	78,150	13.00	37,300	
Ankur Drugs & Pharma	1500 no 600 no	37.50	22,500	35.02	21,012	. 22,500
Ansal Infra	300 no	-	22,000	35.02	10,506	-
Ansal Infra (Bonus)	5500 no	60.60	333,325	177.50	976,250	333,325
APL Appolo Tube(Bihar Tube)	9500 no	3.00	28,500	-	-	
Arnold Holdings Ltd.	1000 no	33.60	33,600	85.30	85,300	33,600
Asahi Songwon Colors Ltd.	50000 no	3.99	199,500	3.71	185,500	185,500
Basant Agrotech (Basant GI)	4125 no	15.85	65,381	17.55	72,394	65,38
3 P L	25 no			59.00	1,475	
Century Ply Cochin Refinery	1 no					
	20000 no	8.08	161,600	-		
Confidence Petro Deltron Cable (DLTNCBL)	750 no	58.55	43,913	55.50	41,625	41,62
	90 no	674.96	60,746	766.65	68,999	60,74
Divis Lab	90 no	-	-	766.65	68,999	-
Divis Lab (Bonus) English India Clay (Bonus)	1250 no			38,00	47,500	
	1000 no	44.55	44,550	38.00	38,000	44,550
English Indian Clay	200 no				-	
Enkei Wheels (India) Ltd.	1000 no	14.00	14,000	9.51	9,510	9,51
Sarware Shipping SGL Hotel & Resort Co. Ltd	200000 no	1.39	278,000			278,00
	250 no	53.45	13,363	68.70	17,175	13,36
Gillander Gillanders (Bonus)	250 no				-	
Sinni Filament	5000 no	4.50	22,500	5.60	28,000	22,50
3 K W	1440 no	6.15	8,856	421.25	606,600	. 8,85
Bovind Rubber	1000 no	11.07	11,070	13.13	13,130	11,07
G T C Ind	2000 no	81.10	162,200	- ,	-	•
Herald Commerce	50 no		-	-		
Himachal Futuristic Ltd.	25000 no	11.94	298,500	-	•	
Himat Seide (Bonus)(Himat Singka Seide)	1000 no		-]	30.90	30,900	•
Himat Seide (Himat Singka Seide)	1000 no	23.20	23,200	30.90	30,900	23,20
ndo Asia Fuse.	500 no	29.45	14,725	35.60	17,800	14,72
ndo Borax & CHEM	2934 no	44.00	129,096	75.85	222,544	129,09
J C T Lid.	10000 no	1.47	14,700	1.47	14,700	14,70
J K Lakshmi CEMENT	6000 no	42.80	256,800	65.20	391,200	256,80
J K Lakshmi Cement(J K Corp.)	178 no	42.80	7,618	65.20	11,606	7,61
Kanika Infra & Power Ltd.(Kanika Infotech)	100000 10	0.33	33,000	0.24	24,000	24,00
(BL	100 no	36.90	3,690	125.60	12,560	3,69
Kinetic Engineering	1003 no	21.40	21,464	78.05	78,284	21,46
Kirloskar Ferrous	10000 no	10.99	109,900	23.20	232,000	109,90
Kopran LTD.	21250 no	7.15	8,938	15.30	19,125	-8,93
	1000 no	38.75	38,750	87.15	87,150	38,75
Acnally Bharat	500 no	28.30	14,150	25.25	12,625	12,62
Mercator Lines Ltd.	2000 no	7.09	14,180	14.35	28,700	14,18
Andern Steel	3000 no		-	14.35	43,050	
dodern Sleel (Bonus) Jarmada Giletin(Shaw Wallace)	500 no	50.05	25,025	. 96.20	48,100	25,02
varmada Giletin(Shaw Wallace)	3000 no	70.95	212,850			-
lexigen Animation Media(Silverline Animation Tech	28 no		. •		-	
lieco Corpn	549 no	2.91	1,598	1.58	867	86
lirlon Ltd.	2000 no	16.90	33,800	46.90	93,800	33,80
loida Toll	2000 no	23.80	47,600	22.45	44,900	44,90
	. 1500 no	4.20	6,300	3.83	5,745	5,74
I R C Ltd.	500 no	212.40	106,200	311.75	155,875	106,20
Orlssa Spong Iron	ł	272,70	.05,200	541.75		
Oskar Investment	150 no	2.14	21,400	1.33	13,300	13,30
Pal Credit Capital	10000 no		26,970			21,16
Palel Eng	200 no	134.85	4,850	105.80	21,160	21,10
Pennar Ind. Ltd.	5000 no	0.97	4,000	•	•	
Pennar Ind Ltd. (Preference)	10000 no	•	-		•	

STAD ELECTRONIAL

how his Against

Wire & Wireless (India)	500 no				-	
Vybra Automet	1000 no	5.44	5,440	31.50	31,500	5,440
Visaka Industries	500 no	40.50	20,250	73.75	36,875	20,250
Videocon Industries	500 no	191.20	95,600	171.50	85,750	85,750
United Phosphorus	1000 no	18.83	18,830	130.00	130,000	18,830
The Sandur Manganese	500 no	444.54	222,270		•	-
Tata Tele Service	100 no	14.69	1,469	14.70	1,470	1,469
Syschem (India)(Anil Pesticide)	10000 no	0.41	4,100	1.49	14,900	4,100
Syncom Formula	2000 no	14.00	28,000	52.70	105,400	28,000
Summit Sec.(Kec Infra) Sunflag Iron & Steel	2500 no	11.80	29,500	24.05	60,125	29,500
Star Light Credit	5000 no	20.95	104,750	81.10	405,500	104,750
Spice Jet(Mediluft)	1000 no			•	. 1	
Spicejet	3500 no	13.47	47,145	23.33		47,14
Spanco Telesystem	3700 no	24.63	91,131	23.55	87,135	91,13
Silverline Tech	1000 no	77.65	77,650	4,13	. 143	A
Shree Rama	70 no	3.16	221	2.13	149	14
Shivalik Birnetal	2500 no	3.60	9,000	3.45	8,625	8,62
Sanjivani Parenteral	5000 no	9.25	46,250	31.03	02,100	22,300
Sancia Global Infraproject(Gremach Infra)	2000 no	11.25	22,500	31.05	62,100	22,50
Sambnd Sp	2000 no	5.89	11,780	6.15	12,300	11,78
Salora Intl.	500 no	29.40	14,700	66.70	33,350	14,70
Ruchi Soya	500 no	25.85	12,925	91.25 19.70	127,750 9,850	9,85
Ricoh India Ltd.	12500 no	22.40	31,360	32.25	403,125	343,75 31,36
Reliance Media Works(Adlabs Fil)	250 no	150.75 27.50	37,688 343,750	76.80	19,200	19,200
Rellance Communication	250 no	107.70	26,925	84.05	21,013	21,01
Reliance Broadcast Network(Reliance Media Word)	250 no			53.35	13,338	-
Rana Sugar	2000 no	5.69	11,380	3.52	7,040	7,04
Rama Newsprint	1750 no	12.50 5.69	21,875	7.79	13,633	13,63
Prithvi	300 no	29.55	8,865	20.85	6,255	6,25
Premier	1000 no	29.25	100	66.75	66,750	29,25
Prakash Ind.	750 no		29,250	46.10	34,575	34,57
Poly Link Poly	10000 no	4.15 81.85	41,500 61,388	5.25	52,500	41,50



Whah

Game Ros Agand



PART A CAPITAL FUNDS - TIER I

Item Name	Item Code	As on 31.03.2013
(i) Pald up Equity Capital	111	879.51
(ii) Free Reserves	 	- 075.51
a) General Reserve	112	
b) Share premium	113	
c) Capital Reserve	114	225.01
d) Debenture Redemption Reserve	115	•
e) Capital Redemption Reserve	116	•
f) Credit balance in P & L Account	117	86.66
g) Other free Reserves(Special Reserve U/s 45IC and Amalgamation Reserve))	118	2,269.56
(iii) Total (111 to 118)	110	3,460.73
(iv) Accumulated loss	121	-
(v) Deferred Revenue Expenditure	122	-
(vi) Other intangible assets	123	-
(vii) Total (121 to 123)	120	900
(vili) Owned Fund (110 minus 120)	130	3,460.73
(ix) Investment in shares of		
a) Subsidiaries	141	
b) Companies in the same group	142	-
c) Other NBFC'S	143	
(x) The book value of debentures, bonds, outstanding loans and advances, bills purchased and discounted(HP & lease) made to and deposits with		
a) Subsidiaries	144	*
b) Companies in the same group	145	
(xi) Total (141 to 145)	140	
(xii) Amount of Item 140 in excess of 10% of Item 130 above.	150	-
(xiii) Net Owned Fund (130 minus-150)	151	3,460.73

PART B CAPITAL FUNDS - TIER II

SI	Item Name	Item Code	Amount Rs.
(i)	Preference Share Capital	161	•
(ii)	Revaluation Reserve	162	
(iii)	General Provisions and loss reserve	163	•
(iv)	Hybrid debt capital instruments	164	•
(v)	Subordinated Debt	165	-
(vi)	Aggregate Tier-II Capital (161 to 165)	160	•
	Total Capital Funds (151+160)	170	3,460.73

FOR ELECTRICALS AND ELECTRONICS(INDIA) LIMITED

DIRECTOR

Place: Kolkata Date : 30/05/2013



GAIN/(LOSS) FROM MF

·	Purc	hase			:	Sale		,	Ва	lance
<u>Date</u>	<u>Units</u>	Rate	Amount	<u>Date</u>	<u>Units</u>	Rate	Amount	Profit/(Los s)	<u>Units</u>	Amount
12/4/2012	129027.818	23.2508	3,000,000	7/5/2012	8551.138	23.3887	200,000	1179.2019	36814.97	855977.5975
22/06/2012	42289.735	23.6464	1,000,000	7/8/2012	83661.71	23.9058	2,000,000	54798.417	42289.74	999999.9897
8/8/2012	83643.162	23.9111	2,000,000						83643.16	2000000.01:
8/8/2012	20910.79	23.9111	500,000						20910.79	499999.9908
5/10/2012	24779.872	24.2132	600,000						24779.87	599999.996
4/12/2012	20399.088	24.5109	500,000						20399.09	500000.006
-				,						
	321,050	_	7,600,000		92,213		2,200,000	55,977.62	228,838	5,455,977.59

O Characounter to ELECTRONICS IND

NAV as on 31/03/2013

5,745,128.6€

Dhah

and Ri Agand

ELECTRICALS AND ELECTRONICS (INDIA) LIMITED 21 Parsee Church Street, Kolkata 700 001

Calculation of Financial & Non Financial Assets as on 31st March, 2013 (Rs. In Lacs) % of Total Assets as on 31st Assets as on **Particulars** March, 2013 31st March, 2013 A. Financial Assets: 1. Investments (including held as stock in trade) 2,472.79 67.38 2. Cash & Bank balances 3.46 0.09 3. Loans & Advances & other Assets 1,192.62 32.50 Total (A) 3,668.88 99.98 B. Non Financial Assets 1. Fixed Assets 0.87 0.02 2. Debtors, Receivables & Other Assets Total (B) 0.87 0.02 Total (A+B) 3,669.74 100.00

Calculation of Financial & Non Financial Income for the year ended 31st	(Rs. In Lacs)		
Particulars		% of Total	
	Income for the	Income for the	
	year ending 31st	year ending 31st	
	March, 2013	March, 2013	
A. Financial Income:			
1. Sales	57.04	84.52	
2. Interest and dividend received	10.45	15.48	
3. Capital Gains	-	:-	
	67.49	100.00	
B. Non Financial Income:			
1. Factoring charges	-	-	
Total (B)	-	-	
Total (A+B)	67.49	100.00	

For Goswaml Biswas & Associates

Chartered Accountants

Firm Registration No. 327190E

CA. Ansuman Biswas

Partner

Membership No. 063428

Place: Kolkata

Date: 30/05/2013

Shah

ham kir fjamt



Computation of Weighted Risk Assets & CRAR

Computati	on of Weighted HISK A	oscis u UHAN		(Rs in lakhs)
Balance Sheet Ite	ms	Weight percentage	Balance as on 31.03.13	Weighted Amount
I. Cash and Bank balances including		0	3.46	
And Certificates of deposits with bar	iks.			
II. Investments				
(a)Approved Securities(Except at	t (c) Below)	0		-1
(b) Bond of Public sector Banks		20	•	•
(c) Fixed Deposits/ certificates of		100	15	•
bonds of public Financial Instituti (d) Shares of all companies and commercial papers of all comp mutual funds.	debentures/bonds/ts	100	2,472.79	2,472.79
III. Current Assets				
(a) Stock on hire(Net book value)	100		-
(b) intercorporate Loans/deposits		100	177.41	177.41
(c) Loans & Advances fully secur held by the company itself	ed against deposit	. 0	-	•
(d) Loans to Staff		0	•	•
(e) Other Secured loans and Adv	ances	100	•	> =
Considered good.		100		_
(f) Bills purchased/ discounted	d advances	100	1,010.75	1,010.75
(g) Others - Unsecured loans and	u auvances	100	1,010.70	1,010.70
- Trade receivables - Other Advances		100		
iv. Fixed Assets (Net of depreciation)		100	0.36	0.36
(a) Computer (b) Plant & Machinery		100	0.08	0.08
(c) Vehicles		100	0.43	0.43
v. Other Assets				
(a) Income Tax deducted at source (net of Provision)	ce	0	4.46	•
(b) Advance tax paid (net of provi	sion)	. 0	-:	ě
(c) Interest due on Government S	Securities	0	•	
(d) MAT Credit Entitlement		0	*	•
(e) Others		100 100	_	_
- Long term loans & advances		100	-	•
- Other non current assets		, 50	***	950
	Total		3,669.74	3,661.82
	Tier I plus Tier II Capi	tal	Þ	3,460.73
			0.400.70	0.05
	CRAR	=	3,460.73	0.95
			3,661.82	

FOR ELECTRICALS AND ELECTRONICS(INDIA) LIMITED

DIRECTOR

Place: Kolkata Date: 30/05/2013

Kolkhia India

CERTIFIED TO BE TRUE